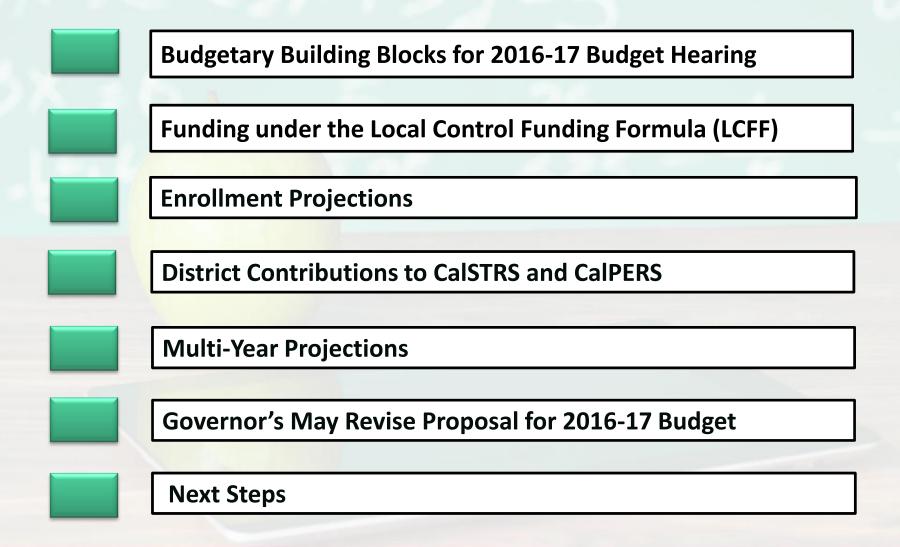


## ORANGE UNIFIED SCHOOL DISTRICT 2015-16 Estimated Actuals 2016-17 All Funds Budget



### **Presentation Overview**





## **Budgetary Building Blocks**

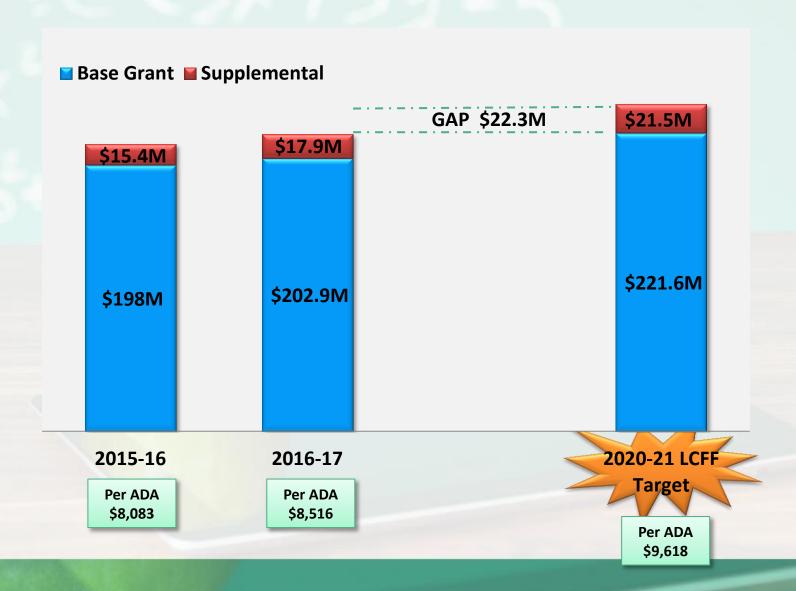
#### Revenues:

- Local Control Funding Formula
  - Annual decline in enrollment of 250 (3-Year Average)
  - Attendance Rate: 96.3%
  - New Funding for 2016-17
    - Base: \$4.5M
    - CSR, CTE & Supplemental: \$2.9M

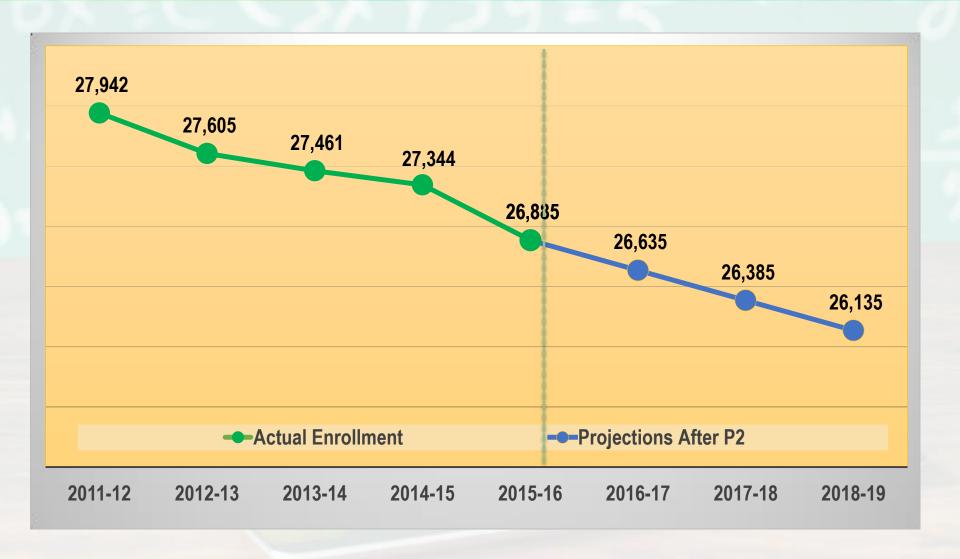
### • Expenditures:

- Outcome of Collective Bargaining Agreements approved in January
- Class Size Reduction beginning 2017-18
- Step and Column Increases
- Increases in STRS and PERS employer contribution rates

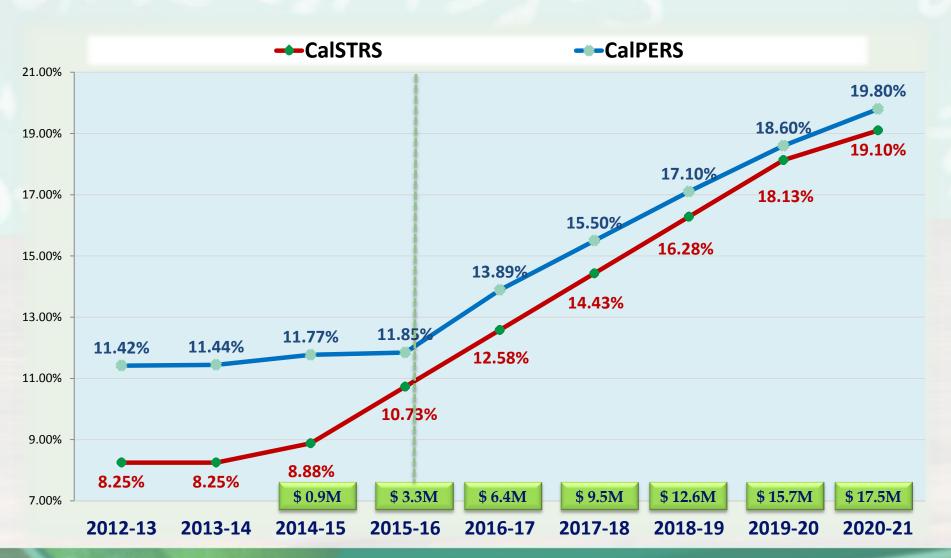
## **Funding Under LCFF**



# Historical Enrollment Excluding Charter Schools



# Historical District Contributions to CalSTRS and CalPERS



## **Multi-Year Projections**

2016-17	2017-18	2018-19
264,289,703	262,198,818	266,780,943
(2,051,079)	(4,144,065)	(6,291,243)
2,519,252	3,312,951	4,096,411
264,757,876	261,367,704	264,586,111
272,656,132	269,184,873	271,795,882
6,425,639	9,488,991	12,612,180
	2,446,584	4,893,168
2,519,252	3,312,951	4,096,411
281,601,023	284,433,399	293,397,641
(16,843,147)	(23,065,695)	(28,811,530)
69,655,877	52,812,730	29,747,035
52,812,730	29,747,035	935,505
(3,525,630)	(334,295)	(334,295)
(8,448,031)	(8,533,002)	(8,801,929)
40,839,069	20,879,738	(8,200,719)
	264,289,703 (2,051,079) 2,519,252 264,757,876 272,656,132 6,425,639 2,519,252 281,601,023 (16,843,147) 69,655,877 52,812,730 (3,525,630) (8,448,031)	264,289,703 262,198,818 (2,051,079) (4,144,065) 2,519,252 3,312,951 264,757,876 261,367,704 272,656,132 269,184,873 6,425,639 9,488,991 2,446,584 2,519,252 3,312,951 281,601,023 284,433,399 (16,843,147) (23,065,695) 69,655,877 52,812,730 52,812,730 29,747,035 (3,525,630) (334,295) (8,448,031) (8,533,002)



# Governor's May Revise for 2016-17 Budget

- The state's projections assume the expiration of Proposition 30 temporary taxes;
- The May revision continues the implementation of LCFF with an additional \$154 million above the January proposal;
- The cost-of-living adjustment (COLA) 0%, a decrease from 0.47% in January;



## **Next Steps**

#### State Level

- May Proposed Budget moves forward to the Legislature
- State Budget is enacted by June 30, 2016

#### Local Level

- Adopt 2016-17 District Budget on June 9, 2016
- Adopt 2015-16 Unaudited Actuals and 2016-17 Revised Budget on September 8, 2016