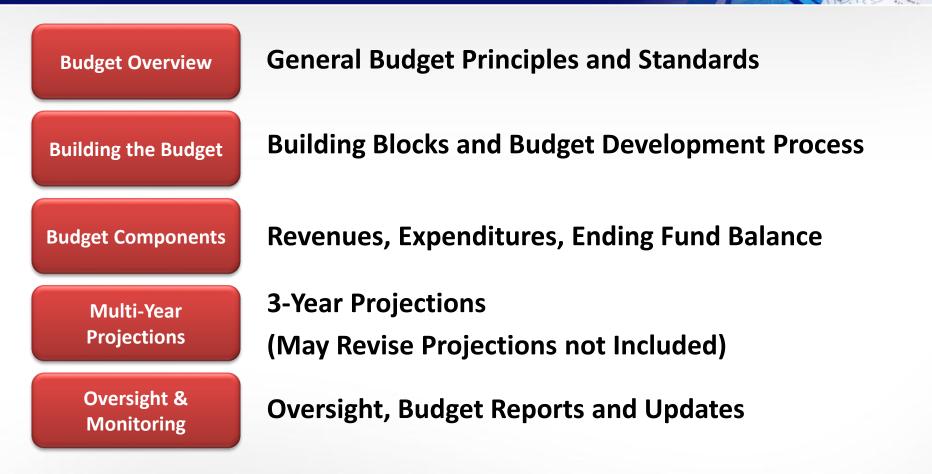


ORANGE UNIFIED SCHOOL DISTRICT BOARD OF EDUCATION Budget Study Session

May 21, 2015

Presentation Overview





Budget Principles

The purpose of the budget is:

- To serve as a guideline for the utilization of resources to meet the needs of students
- To reflect the educational goals of the District
- To serve as an accountability tool
- To serve as a public information document

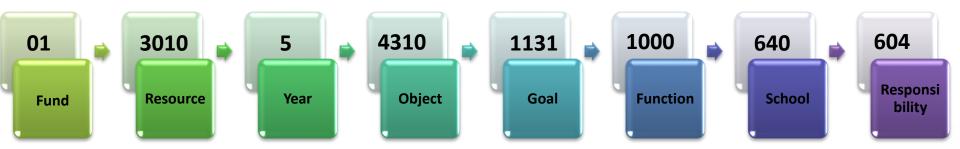
Fund Budgeting

The State requires the use of various funds based on the type of revenues and expenditures

Fund 01	• General Fund
Fund 09	Charter Schools Fund
Fund 12	Child Development
Fund 13	• Nutrition Services
Fund 14	Deferred Maintenance
Fund 25, 35, 40, 49, 56	Capital Facilities/Debt Service Funds
Fund 67	• Self-Insurance – Workers' Compensation
Fund 71	• Retiree Benefit Fund



California School Accounting Manual - CSAM Chart of Accounts - State Account Code Structure



The Budget Cycle



Common Finance Terms

- ADA Average Daily Attendance
- Attendance Reports
 - ✤P1, P2, and Annual
- COLA Cost of Living Adjustment
- Categorical Funds
- CSR Class-Size Reduction
- Encroachment/Contributions

Common Finance Terms

LCFF – Local Control Funding Formula

- Base Grant
- Supplemental Grant
- Concentration Grant
- ✤GAP Funding
- Proposition 30
- Proposition 98

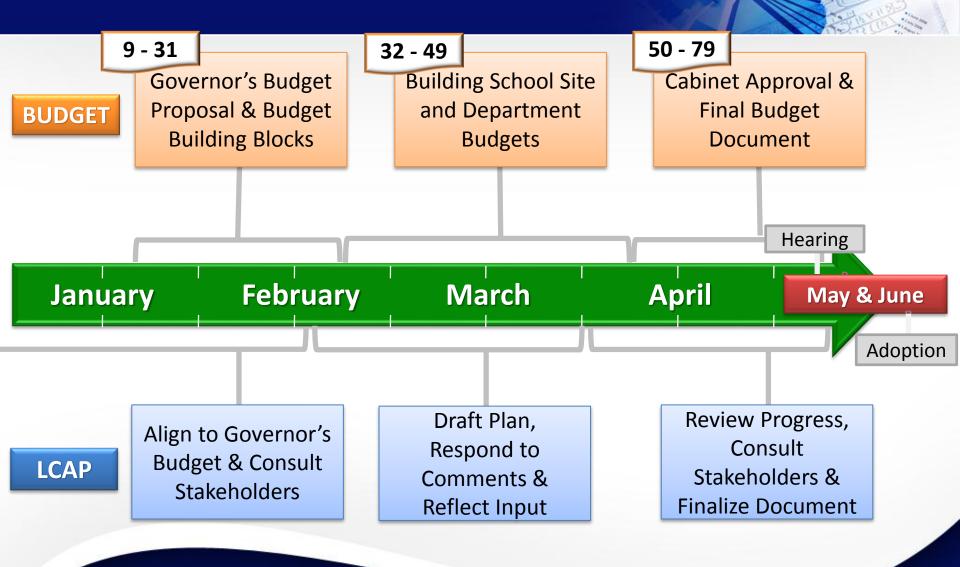


Budget Calendar

-	ORANGE UNIFIED SCHOOL I BUDGET DEVELOPMENT TASKS F		
-	BODGET DEVELOT MENT TACKOT	0112010-2010	
-		DATE	RESPONSIBLE
-	JULY-AUGUST-SEPTEMBER		
1	Major K-12 Budget Changes - None (45 days after State Budget)	8/4/2014	Business Services
2	Update on Impact of Adopted State Budget on OUSD to Cabinet	9/9/2014	Business Services
3	Board Adoption of Final Revised 2014-15 Budget	9/11/2014	Business Services
-	NOVEMBER - DECEMBER - JANUARY		
4	Review of Enrollment-based Classified School Site Staffing	11/3/2014	Human Resources
5	Board Approval of 1st Interim Report	12/11/2014	Business Services
6	Board Approval of Student Calendar for 15-16 (if needed)	12/11/2014	Human Resources
7	Board Approval of Student Calendar for 16-17 (if needed)	12/11/2014	Human Resources
8	Development of Preliminary Work Calendars for 2015-16	12/18/2014	Human Resources
9	Governor Announces State Budget Proposals	1/10/2015	Governor
10	Initial Non-Staff Allocation Site Formulas for 2015-16	1/27/2015	
11	Report on Initial District-wide Enrollment/ADA Projections (First Interim)	1/27/2015	Business Services
	FEBRUARY		
12	Departments Receive Budget Materials	2/5/2015	Business Services
13	Development of Work Calendars for 2015-16		Human Resources
14	Initial Certificated Non-Management Staffing Plan	2/9/2015	Human Resources
15	Initial Classified Non-Management Staffing Plan	2/9/2015	Human Resources
16	Initial Regular Program Staffing	2/9/2015	Human Resources
17	Initial Special Education Staffing	2/9/2015	Human Resources
18	Initial Categorical/LCAP Program Staffing (centralized)	2/9/2015	Education Services
19	Initial Management Staffing Plan	2/9/2015	Human Resources
20	Report on Compensation Costs for Employees	2/9/2015	Business Services
21	Review of Salary Schedules	2/9/2015	Business Services
22	Review of Costs of Step and Column	2/9/2015	Business Services
23	Review of Costs of Statutory Benefits	2/9/2015	Business Services
24	Review of Costs of Health and Welfare Benefits	2/9/2015	Business Services
25	Identification of Current 2014-15 Staff by Site	2/9/2015	Human Resources
26	Identification of Projected Staff for 2015-16 by Site	2/9/2015	Human Resources
27	Identification of Staffing Shortages and Overages by Site	2/9/2015	Human Resources
28	Presentation of Impact of Governor's Proposal Budget on OUSD	2/26/2015	Business Services
29	Board Approval for Annual Release of Temporary Certificated Employees	2/26/2015	Human Resources
30	Board Adoption of Resolution to Implement a Reduction in Force	2/26/2015	Human Resources
31	Determine School Allocations	2/23/2015	Education Services & Business Svcs.
32	Schools Receive Budget Materials	2/26/2015	Business Services
33	Program changes for LCAP - District Level	2/27/2015	Education Services
	MARCH		
34	Schools Program Begin Budget	3/2/2015	Ed. Svcs./Bus. Svcs./Principals
35	Departments Submit Proposed Budgets	3/2/2015	Dept. Heads
36	Preliminary Layoff Notice Provided to Affected Certificated Employees	3/9/2015	Human Resources
37	Notice of Possible Release Provided to Affected Certificated Administrators	3/9/2015	Human Resources
38	Update on Current and Proposed Budget to Cabinet	3/10/2015	Business Services
39	Report on District-wide Enrollment/ADA Projections to Cabinet (2nd Interim)	3/10/2015	Business Services
40	Report on Initial School Level Enrollment Projections to Cabinet	3/10/2015	Human Resources
41	Cabinet Approval of Tentative Certificated Staffing Plan for 2015-16	3/10/2015	Human Resources
42	Cabinet Approval of Tentative Classified Staffing Plan for 2015-16	3/10/2015	Human Resources

	BUDGET DEVELOPMENT TASKS FO	R 2015-2016	
		DATE	RESPONSIBLE
44	Board Approval of Second Interim Report	3/12/2015	Business Services
45	Closed Session Discussion on Negotiations - Direction to Negotiators	3/12/2015	Human Resources
46	School Site Staffing Plans	3/16/2015	Human Resources
47	Layoff Hearing Packet Provided to Certificated Employees Upon Request	3/16/2015	Human Resources
48	Departments/Schools Complete Budget	3/25/2015	Ed & Bus. Svcs./Principals/Dept. Head
	APRIL		
49	Layoff Hearing	TBA	Human Resources
50	Proposed Department Budgets Reviewed by Asst. Supts.	4/6/2015	Asst. Superintendents
51	Proposed Site/Dept. Budgets Reviewed by Cabinet	4/6/2015	Business Services
52	Proposed Schools/Department Budget Above Base	4/6/2015	Cabinet
53	School Site Budget Plans Approved by Cabinet	Education Services	
54	School Site Plans Developed	4/6/2015	Principals
55	Long-Term Debt Repayment Plan	4/6/2015	Business Services
56	Instructional Materials Procurement Plan	4/6/2015	Education Services
57	Utilities Expenditure Plan	4/6/2015	Business Services
58	Update on Current and Proposed Budget to Cabinet	4/6/2015	Business Services
59	Notice of Public Hearing to County	4/10/2015	Business Services
60	LCAP Draft due to OCDE	4/15/2015	Education Services
61	Board Approval of Initial Proposals to Emp. Associations	4/16/2015	Human Resources
62	Closed Session Discussion on Negotiations - Direction to Negotiators	4/16/2015	Human Resources
63	Publication of Notice of Public Hearing	4/24/2015	Business Services
	MAY	2	
64	Proposed Budget Available for Public Review	5/4/2015	Business Services
65	Public Hearing for the LCAP	5/7/2015	Education Services
66	Public Hearing of 2014-15 Estimated Actuals & 2015-16 Budget	5/7/2015	Business Services
67	Closed Session Discussion on Negotiations - Direction to Negotiators	5/7/2015	Human Resources
68	Board Approval of Classified Layoffs (If needed)	5/7/2015	Human Resources
69	Board Consideration of Proposed Decision of ALJ Regarding Layoff (If needed)	5/7/2015	Human Resources
70	Final Layoff Notice Provided to Affected Certificated Employees	5/15/2015	Human Resources
71	May Revise Released by State	5/15/2015	
72	Update of Enrollment/ADA Projections to Cabinet (P-2 Report)	5/18/2015	Business Services
73	Update on Current Budget, Proposed Budget and May Revise to Cabinet		Business Services
	JUNE		
74	Board Approval of Notice of Release to Affected Certificated Administrators	6/4/2015	Human Resources
75	Board Adoption of the LCAP	6/4/2015	Education Services
76	Board Approval of 2015-16 Budget	6/4/2015	Business Services
77	Closed Session Discussion on Negotiations - Direction to Negotiators	6/4/2015	Human Resources
78	Notice of Release Provided to Affected Certificated Administrators		Human Resources
79	Adoption of State Budget		Legislature
	2		
-	Human Resources		
-	Education Services		
	Principals/Dept. Heads		
-	Cabinet		
	Business Services		
-			

Budget Calendar - Milestones



Budget Development Process

Based on the proposed goals and actions of the LCAP, District staff determines the programs and services to be increased, improved, implemented or eliminated.

During February and March, District staff meets with each site and department administrator to develop their 2015-16 budget.

Zero-based budget approach

Budget Approval Process

- Proposed school site and department budgets are reviewed by Executive Cabinet
- Business Services prepares final draft for public review
- Proposed LCAP and Budget are presented at public hearing in May and for adoption in June
- During the year, the Board approves:
 - Budget revisions
 - Contracts, purchase orders, warrant listings, and personnel reports

Budget Assumptions: Revenues



Local Control Funding Formula - LCFF

- Decline in enrollment of 150 for the next two years
- Attendance Rate: 96.36%
- COLA Funding
 - 15-16 = 1.58% 16-17 = 2.17% 17-18 = 2.43%
- ✤GAP Percentage Funding
 - 15-16 = 32.19% 16-17 = 0% 17-18 = 0%

Federal Revenues

O% COLA for the next two years

Budget Assumptions: Revenues

State Revenues

- Lottery: \$128 unrestricted and \$34 restricted
- Mandate Block Grant: \$28 per K-8 ADA, \$56 per 9-12 ADA
- Mandate Reimbursement: one time \$171 per K-12 ADA for 2015-16
- Categorical COLA 0% except for Special Education

Local Revenues

✤ Interest – 0.49% for all years

Budget Assumptions: Expenditures



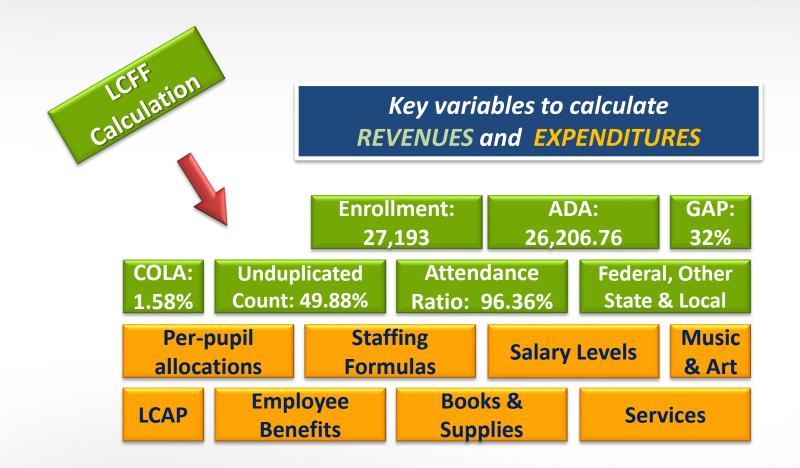
Annual class sizes according to collective bargaining agreements

- Step and Column: 1.2% for Certificated, 2% for Classified and 1.2% for Leadership
- ✤0% COLA for all groups
- Increases in STRS and PERS employer contribution rates
- No anticipated increases in Health and Welfare caps

Budget Assumptions: Expenditures

- Additional expenses for Technology Replacement and VAPA (Visual and Performing Arts)
- ✤5% increase in energy rates
- Routine Restricted Maintenance: 3% of total general fund expenditures
- Deferred Maintenance: Contribution of 1.5% of total general fund expenditures

Budgetary Building Blocks

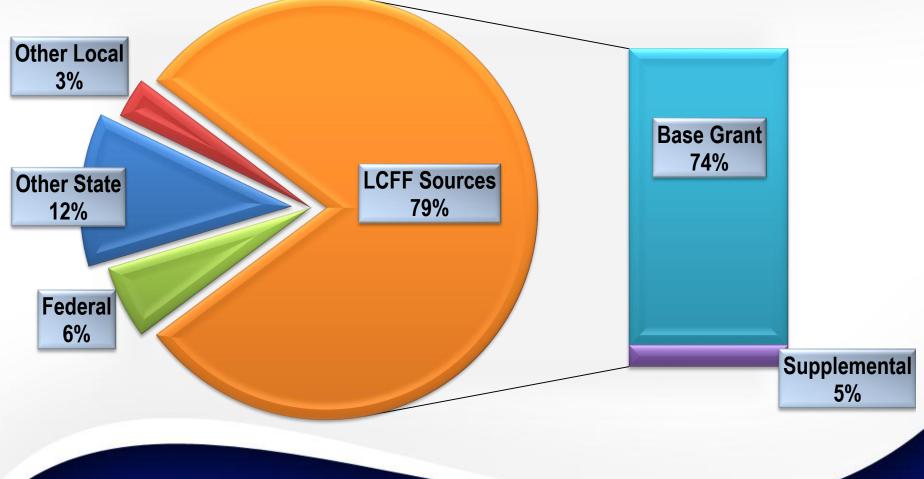




General Fund – Revenues (May Revise not Included)

	2015-16
LCFF Sources	187,177,043
Federal Revenues	14,189,188
Other State Revenues	29,622,011
Other Local Revenues	7,799,015
Subtotal	238,787,257
Governor's January Proposal	13,852,636
TOTAL REVENUES	252,639,893

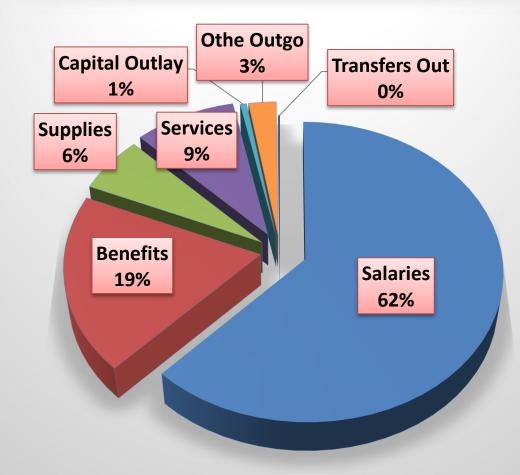
General Fund – Revenues (May Revise not Included)



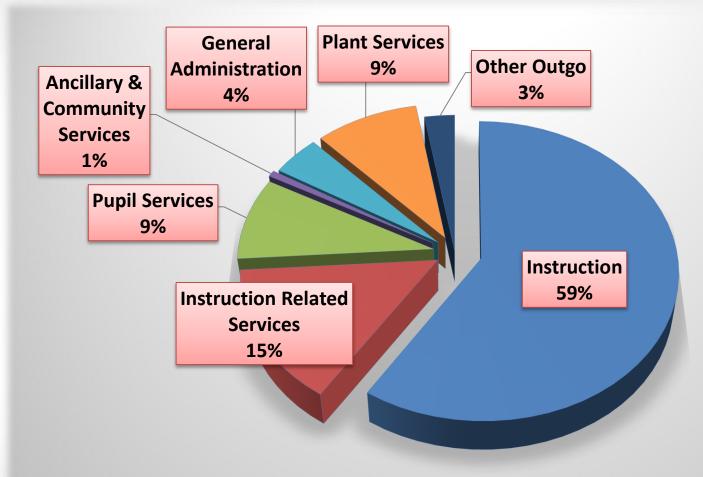
General Fund – Expenditures

	2015-16
Certificated Salaries	123,407,669
Classified Salaries	42,582,730
Employee Benefits	51,470,639
Books and Supplies	16,428,162
Services and Other Operating	24,467,842
Capital Outlay	1,531,676
Other Outgo	6,674,089
Transfers Out	400,309
TOTAL EXPENSES	266,963,116

General Fund – Expenditures By Object Code



General Fund – Expenditures By Function (Activity)



General Fund – Ending Balance

	2015-16
Beginning Balance	77,020,500
Net Increase/Decrease	(14,323,223)
Projected Ending Balance	62,697,277
Components of Ending Fund Balance	
Reserve for Revolving Cash & Stores	250,000
Assigned Reserves	1,019,457
Reserve for Economic Uncertainties	8,008,894
Unappropriated Fund Balance Above 3%	53,418,926



Multi-Year Projections (May Revise not Included)

	2015-16	2016-17	2017-18
REVENUES	239,190,437	233,518,248	232,354,719
Governor's Budget Proposal 2015-16	13,852,636	13,852,636	13,852,636
CTE/ROP Revenue Cut	(403,180)	(806,360)	(1,209,540)
TOTAL REVENUES	252,639,893	246,564,524	244,997,815
EXPENDITURES	261,066,287	261,331,190	266,064,546
Additional Expenditures Supplemental	3,662,289	3,662,289	3,662,289
Increase in STRS & PERS Contributions	2,234,540	4,932,357	7,851,469
TOTAL EXPENDITURES	266,963,116	269,925,836	277,578,304
INCREASE (DECREASE) IN FUND BALANCE	(14,323,223)	(23,361,312)	(32,580,489)
BEGINNING BALANCE	77,020,500	62,697,277	39,335,965
PROJECTED ENDING BALANCE	62,697,277	39,335,965	6,755,476
Adjustments to Ending Fund Balance			
Stores, Revolving Cash and Carryover	(1,269,457)	(1,691,592)	(334,295)
3% State Required Contingency	(8,008,894)	(8,097,775)	(8,327,349)
Unappropriated Fund Balance Above 3%	53,418,926	29,546,598	(1,906,168)

Multi-Year Projections (May Revise not Included)

ORANGE UNIFIED SCHOOL DISTRICT COMBINED GENERAL FUND SUMMARY (01)

	ESTIMATED ACTUALS	PROPOSED BUDGET	PROJECTED BUDGET	DIFFERENCE	DIFFERENCE	PERCENT CHANGE	PERCENT CHANGE
	2014-2015	2015-2016	2016-17	2014-15 vs. 2015-16	2015-16 vs. 2016-17	2014-15 vs. 2015-16	2015-16 vs. 2016-17
REVENUES							
LCFF Sources	188,708,436	201,029,679	200,430,118	12,321,243	-599,561	7%	0%
Federal Revenue	14,616,716	14,189,188	13,342,588	-427,528	-846,600	-3%	-6%
Other State Revenue	29,363,199	29,622,011	25,445,218	258,812	-4,176,793	1%	-14%
Other Local Revenue	9,650,867	7,799,015	7,346,600	-1,851,852	-452,415	-19%	-6%
TOTAL REVENUES	242,339,218	252,639,893	246,564,524	10,300,675	-6,075,369	4%	-2%
EXPENDITURES							
Certificated Salaries	118,115,025	123,407,669	124,708,561	5.292.644	1,300,892	4%	1%
Classified Salaries	40,395,413	42,582,730	43,398,063	2,187,317	815,333	5%	2%
Employee Benefits	47,097,990	51,470,639	54,640,673	4,372,649	3,170,034	9%	6%
Books and Supplies	11,949,161	16,428,162	11,854,698	4,479,001	-4,573,464	37%	-28%
Services, Other Operating Exp.	22,825,141	24,467,842	24,526,295	1,642,701	58,453	7%	0%
Capital Outlay	1,415,392	1,531,676	1,077,860	116,284	-453,816	8%	-30%
Other Outgo	6,841,041	7,170,186	10,215,474	329,145	3,045,288	5%	42%
Direct Support/Indirect Costs	-544,933	-496,097	-496,097	48,836	0	-9%	0%
TOTAL EXPENDITURES	248,094,230	266,562,807	269,925,527	18,468,577	3,362,720	7%	1%
OTHER FINANCING SOURCES/USES							
Interfund Transfers							
a) Transfers In	0	0	0				
b) Transfers Out	-300	-400,309	-309				
Total Other Financing Sources/Uses	-300	-400,309	-309				
NET INCREASE(DECREASE) FUND BALANCE	-5,755,312	-14,323,223	-23,361,312	-8,567,911	-9,038,089	148.87%	63.10%
FUND BALANCE, RESERVES							
Beginning Fund Balance July 1	82,775,812	77,020,500	62,697,277	-5,755,312	-14,323,223	-6.95%	-18.60%
Ending Balance June 30	77,020,500	62,697,277	39,335,965	-14,323,223	-23,361,312	-18.60%	-37.26%

General Fund – Expenditures

	Proposed 2015-16	VAPA	Adjusted 2015-16	%
Certificated Salaries	122,229,577	1,178,092	123,407,669	1%
Classified Salaries	42,509,626	73,104	42,582,730	0%
Employee Benefits	51,183,485	287,154	51,470,639	1%
Books and Supplies	15,499,007	929,155	16,428,162	6%
Services and Other Operating	24,450,842	17,000	24,467,842	0%
Capital Outlay	1,531,676	-	1,531,676	0%
Other Outgo	6,674,089	-	6,674,089	0%
Transfers Out	400,309	-	400,309	0%
TOTAL EXPENSES	264,478,611	2,484,505	266,963,116	1%

OVERSIGHT & MONITORING

Oversight and Monitoring

- Criteria & Standards Review
 - State-adopted provisions
 - Trend analysis
- Orange County Department of Education
 - Guidelines and assessment
 - Budget advisory
 - Payroll checks and vendor checks
 - Procurement rules and regulations

Oversight and Monitoring

External Auditor

- Internal control procedures
- Compliance to rules and regulations
- General Accepted Accounting Principals (GAAP)
- Issues an opinion
- State Controller's Office
- Federal and State Monitoring

Regular audits and reviews

May Revision in Broad Strokes

- State Revenues are up \$3.3B in 2014-15 and \$1.7B in 2015-16
- Contribution of \$1.9B to Rainy Day fund
- \$1.9B to pay down existing debt
- Total of \$6.1B in LCFF revenues for 2015-16
- 1.02% COLA for categoricals outside the LCFF
- Additional \$2.4B in one-time funds to offset mandate reimbursement claims



Deadlines: Education Code (42127, 42130)

June 30, 2015

Adopt 2015-16 District Budget

September 15, 2015

• Adopt 2014-15 Unaudited Actuals and 2015-16 Budget

State Action



• May Revision

June 30, 2015

• Adopt 2015-16 Budget

Budget Reports and Updates

BUSINESS SERVICES DIVISION

(714) 628-4479

www.orangeusd.org



